Canada Hit By Oil Crisis

Dr. Sherry Cooper TMX Industry Professor



March 30, 2016



Global Outlook... 2016



Canada Hard Hit by Oil Slide
U.S. Leads Advanced Countries
China Slowdown

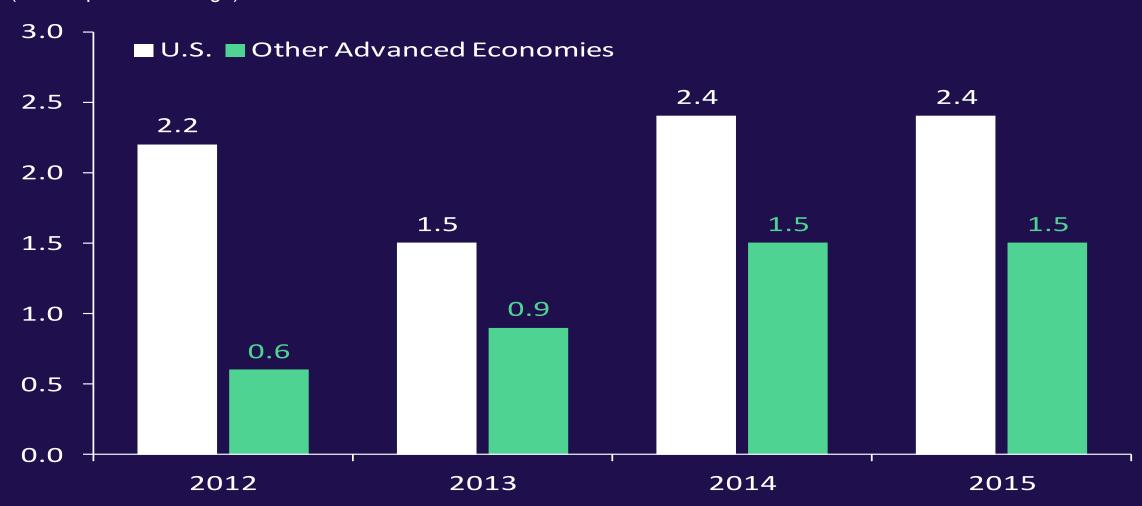
Global Growth Edges Downward in 2016



Forecast = BMO Capital Markets Source: OECD, BMO Capital Markets

The U.S. Has Been A Bright Spot in the Global Economy

Gross Domestic Product (annual percent change)

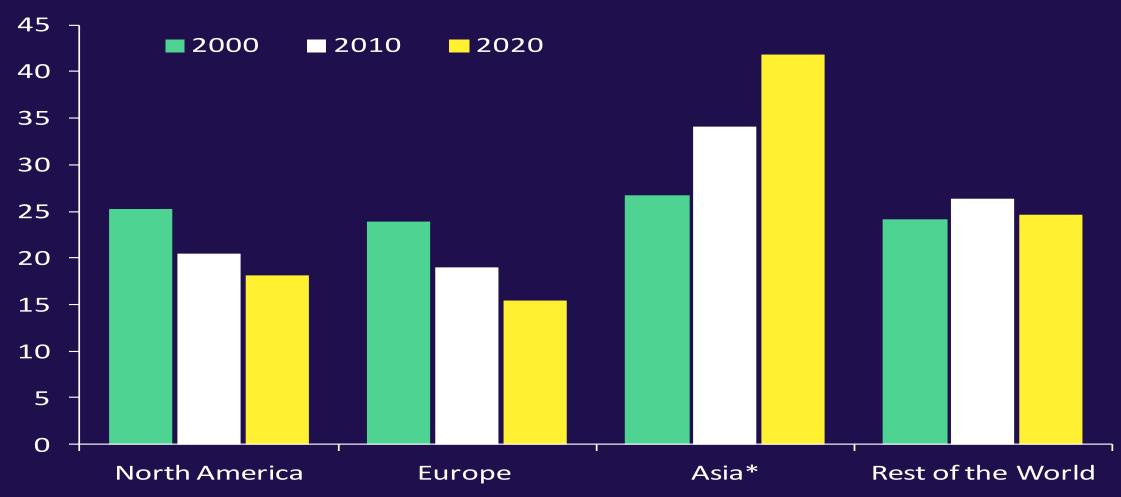


Source: Bureau of Economic Analysis, IMF World Economic Outlook, October 2015 and January 2016 Update



But Asia Is The Real Growth Region

Gross Domestic Product (percent)



^{*}Asia includes emerging and developing Asia, advanced economy East Asia, Australia and New Zealand Source: IMF World Economic Outlook, October 2015, Sherry Cooper Associates

U.S. Economy Close To Full Employment




Jobs Strong
Autos Strong
Housing Picks Up
Manufacturing Improves
Fed Rate Hike Coming
Trade Down



U.S. Growth Over 2%

Real GDP (percent change)





Consumers

Businesses

Government

Trade

Forecast = BMO Capital Markets Source: Haver Analytics, Bureau of Economic Analysis

Unemployment Rate

(percent)



Canadian Economy Hit Rough Spots



Oil Shock
Jobs Soft
Housing Mixed
Exports Up
Fiscal Stimulus



Canadian Growth Flat in 2016

Real GDP (percent change)



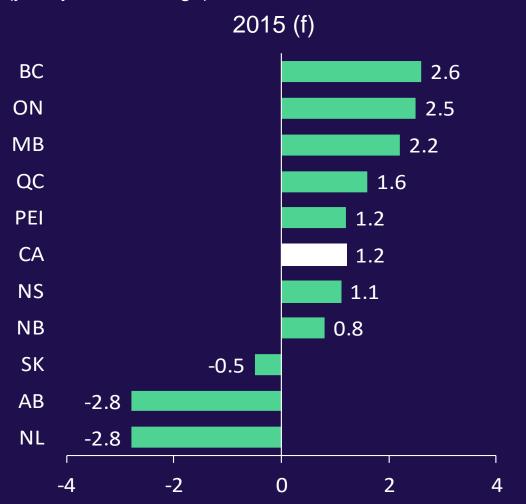
2014	2015	2016	2017
2.5	1.2	1.3	2.1

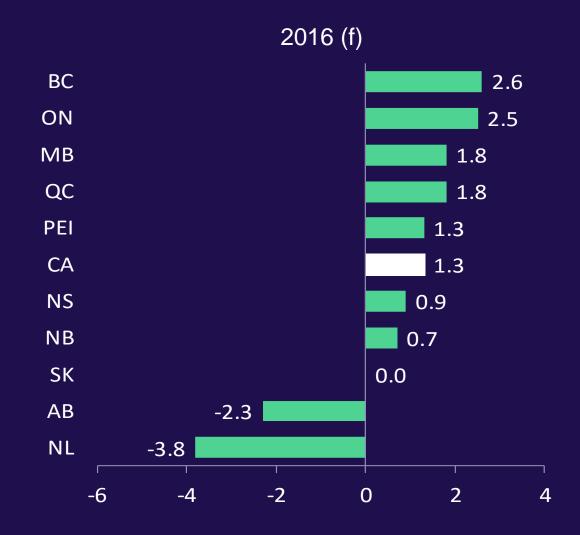
Still Plagued By Oil Rout Exports Improve Fiscal Stimulus

Residential Construction Growth Slows in 2016

British Columbia Now On Top

Canada: Real GDP (year/year % change)





Weak Oil Hits Beyond Alberta, Saskatchewan and Newfoundland

Sherry Cooper Assoc.

Nominal GDP (percent)







Source: Federal Budget 2016 ("Growing the Middle Class", March 22, 2016)

Loonie Moves Off Recent Bottom



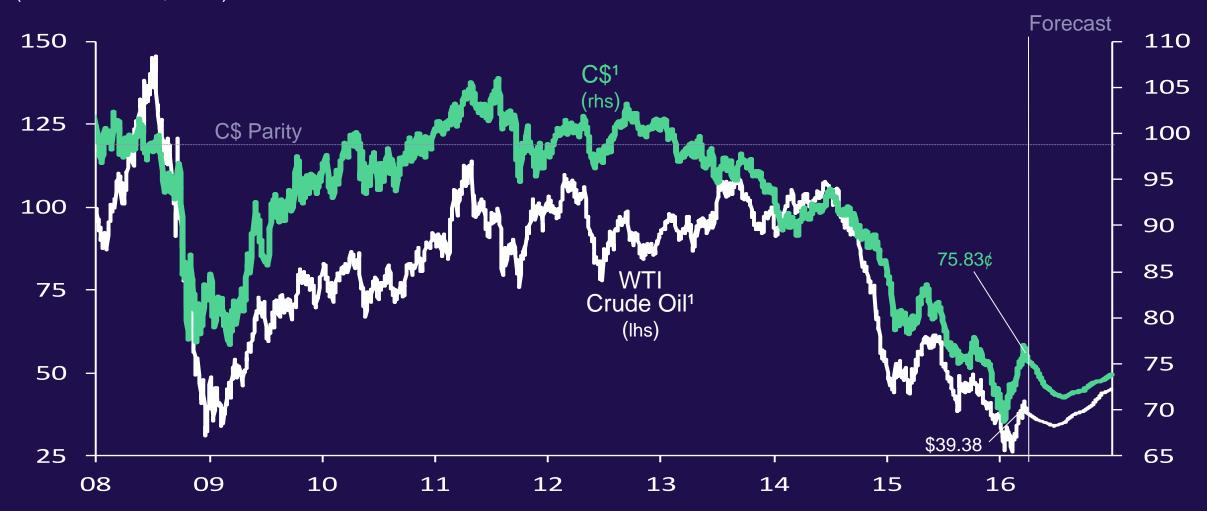
Oil Price Recovers A Bit

Loonie Near 76 cents U.S.

Bank of Canada On Hold For Now

Oil Price Decline Hits The Loonie

(as of March 28, 2016)

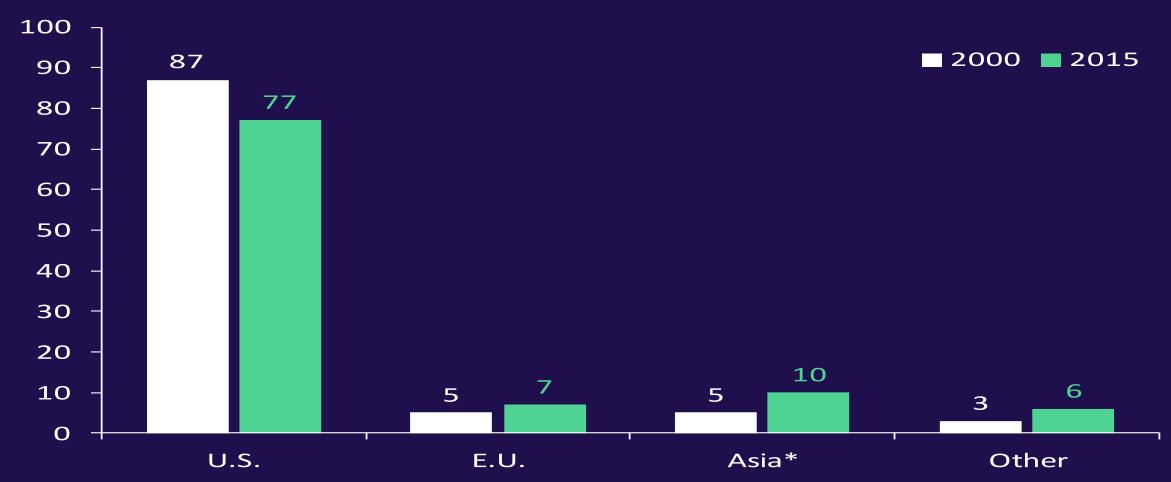


Forecast = BMO Capital Markets ¹ (US\$/bbl) ² (US¢/C\$) Source: Haver Analytics, Bank of Canada, Bloomberg, U.S. Energy Information Administration



Nearly All of Canadian Exports Go to U.S.

Share of Canadian Exports by Region of Destination (percent)



^{*}Excludes the Middle East. Note: Totals may not add due to rounding. Source: Federal Budget 2016 ("Growing the Middle Class", March 22, 2016)



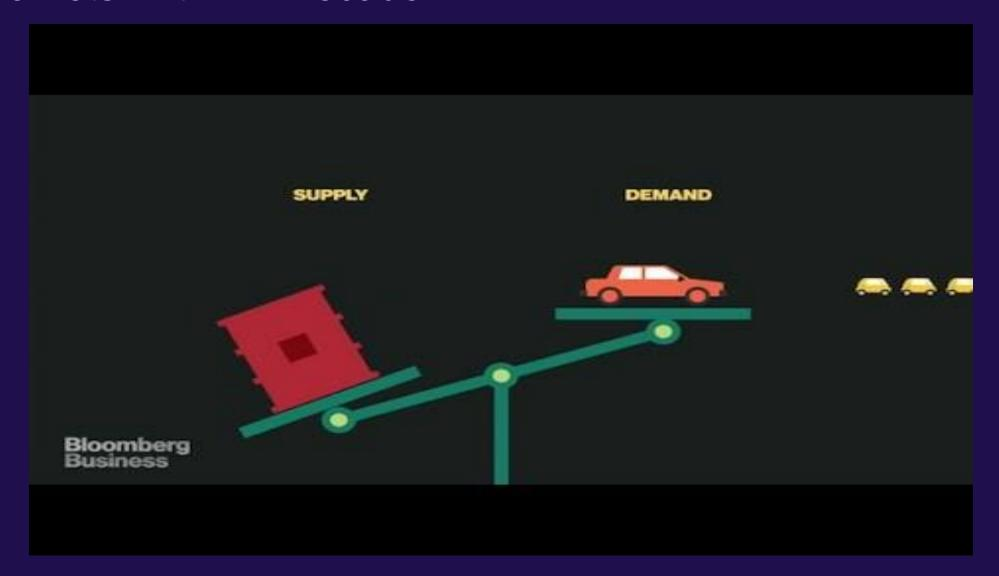
New Government Budget—Clean and Green



Low Carbon Economy

Gov't Will Invest in Electric Vehicle Infrastructure

Electric Cars Could Wreak Havoc On Oil Markets Within A Decade



Follow Me On

#DrSherryCooper



SherryCooper.com



twitter.com/DrSherryCooper



linkedin.com/in/drsherrycooper



facebook.com/drsherrycooper